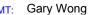


MONTHLY MEMBERSHIP PROGRESS REPORT

District 4 L3

Results as of: 8/31/2014

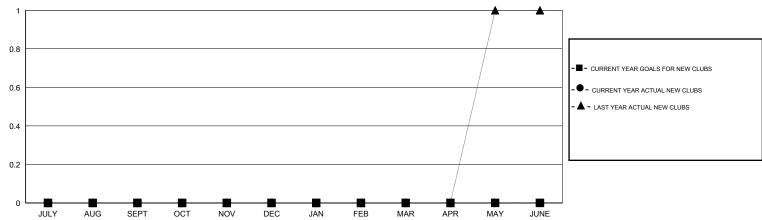


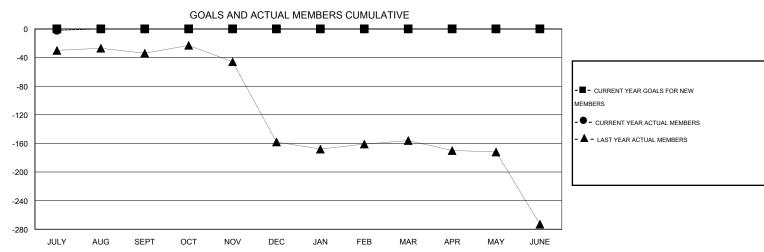
LOCATION CALIFORNIA

 $\mathsf{GMT}\;\mathsf{CA}\;1$

Clubs					Members					
RESULTS FOR 2014-2015					RESULTS FOR 2014-2015					
QUARTER	NEW CLUB GOAL	ACTUAL NEW CLUBS	ACTUAL DROPPED CLUBS	ACTUAL NET GAIN/ LOSS	QUARTER	NEW MEMBER GOAL	ACTUAL TOTAL MEMBERS ADDED	ACTUAL DROPPED MEMBERS	ACTUAL NET GAIN/ LOSS	
JULY/AUG/SEPT	0	0	0	0	JULY/AUG/SEPT	0	42	42	0	
OCT/NOV/DEC	0	0	0	0	OCT/NOV/DEC	0	0	0	0	
JAN/FEB/MAR	0	0	0	0	JAN/FEB/MAR	0	0	0	0	
APR/MAY/JUNE	0	0	0	0	APR/MAY/JUNE	0	0	0	0	

GOALS AND ACTUAL NEW CLUBS CUMULATIVE





DROPPED CLUBS: 0 DROPPED MEMBERS		14 CLUBS OF 53 ADDED 1 OR MORE NEW MEMBERS	GENDER DISTRIBI MALE FEMALE	UTION 622 (61.22%) 394 (38.78%)	
DECEASED CLUB CANCELLED OTHER TOTAL	3 0 39 42	CLICK HERE FOR HEALTH ASSESSMENT DATA	FAMILY UNIT MEMBERS HEAD OF HOUSEHOLD NON-HEAD OF HOUSEHOLD		244 115 129